Tel. +351. 229 385 139 Fax. +351. 229 385 140 geral@dicofiltro.com

# DS 400 - Chart recorder

for all relevant parameters of compressed air



#### Standard equipment:

- USB interface
- 3.5" graphic display with touch screen
- Integrated mains unit for supply of the sensors
- 4...20 mA output of all connected active sensors
- Pulse output (for total consumption) in case of flow sensors
- 2 alarm relays (pot.-free switch-over contacts, max. 230 V, 3 A)

#### Software options:

- · Integrated webserver
- · Mathematics calculation function
- Totalizer function

#### Hardware options:

- · Integrated data logger
- Ethernet / RS 485 interface
- additional sensor inputs (digital or analogue) selectable

The sensor inputs board 1 and 2 can be selected according to the required sensors (see table pages 16 to 18):


Digital	Digital	Digital	Digital	Analog	Analog	Analog	Analog
m³/h, m³	°Ctd	A, kW/h		bar	Α	°C	°C
₩ W W W W W W W W W W W W W W W W W W W		2,891.	MOD- BUS				420 mA 020 mA 010 V Pulse Pt 100 Pt 1000
Flow sensor	Dew point sensor	Current/ effective power meter	Third-party sensors with RS 485	Pressure sensor	Clamp-on ammeter	Temperature sensor	Third party sensor analog output

# Chart recorder 💍





#### Panel mounting



Back view

DESCRIPTION			ORDER-NO.
	Sensor input 1+2	Sensor input 3+4	
DS 400 - Mobile chart	Digital (Z500 4003)		0500 4000 D
recorder with graphic	Digital (Z500 4003)	Digital (Z500 4003)	0500 4000 DD
display and touch	Digital (Z500 4003)	Analog (Z500 4001)	0500 4000 DA
screen	Analog (Z500 4001)		0500 4000 A
	Analog (Z500 4001)	Analog (Z500 4001)	0500 4000 AA
Options:			
Option: Integrated data lo	Z500 4002		
Option: Integrated Etherno	Z500 4004		
Option: Integrated webser	Z500 4005		
Option: "Mathematics calc (virtual channels): addition	Z500 4007		
Option: "Totalizer function	Z500 4006		
External Gateway Profibu	Z500 3008		
Future accessories:			
CS Basic – data evaluatio measured data via USB o	0554 8040		
CS Network - Energy Mor (Max. 20 measured value)	0554 8041		
CS Network - Energy Mor (Max. 50 measured value)	0554 8042		
CS Network - Energy Mor (Max. 100 measured value	0554 8043		
CS Network - Energy Mor (Max. 200 measured value	0554 8044		

TECHNICAL DS 400		
Dimensions:	118 x 115 x 98 mm IP 54 (wall housing) 92 x 92 x 75 mm (panel mounting)	
Inputs:	2 digital inputs for FA 5xx resp. VA 5xx	
Interface:	USB	
Power supply:	100240 VAC, 50-60 Hz	
Accuracy:	Please refer sensor specification	
Alarm outputs:	2 relays, (potfree)	
Options:		
Data logger:	100 million measuring values start/stop time, measuring rate freely adjustable	
2 additional sensor inputs:	for connection of pressure sensors, temperature sensors, clamp-on ammeters, third-party sensors with 420 mA, 0 to 10 V, Pt 100, Pt 1000	

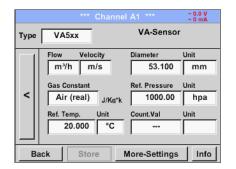
(020mA/420mA)  020 mA 0.0001 mA ± 0.03 mA ± 0.05 % 50 Ω
(01  V) 01  V 0.05  mV $\pm 0.2 \text{ mV} \pm 0.05 \%$ $100 \text{ k}\Omega$
(010 V / 30 V) 010 V 0.5 mV ± 2 mV ± 0.05 % 1 MΩ
-200850°C 0.1°C ± 0.2°C (-100400°C) ± 0.3°C (further range)
-200850°C 0.1°C ± 0.2° (-100400°C)
minimum pulse length 500 µs frequency 0 1 kHz, max. 30 VDC



Rua Dr. Afonso Cordeiro, 80 4450-001 MATOSINHOS www.dicofiltro.com Tel. +351. 229 385 139 Fax. +351. 229 385 140 geral@dicofiltro.com

# DS 500 / DS 400

Easy operation via touch screen:



#### Configuration of flow sensor

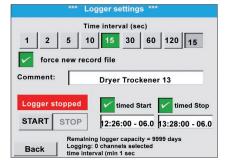
In the menu of the DS 500 / DS 400, the flow sensor VA 5xx can be set to the respective pipe inside diameter. Furthermore, the unit, the gas type and the reference condition can be set. The meter reading can be set to "zero" if necessary.



### Graphic view

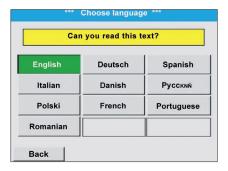
In the graphic view all measured values are indicated as curves

It is possible to browse back on the time axis by a slide of the finger (without data logger maximum 24 h, with data logger back to the start of the measurement).



## Data logger

With the option "integrated data logger" the measured values are stored in the DS 500 / DS 400. The time interval can be determined freely. It is also possible to set the start time and end time of the data recording. Reading the measured data via USB interface or via the optional Ethernet interface.



# Selection of the language

Many languages are already stored in every DS 500/DS 400. The desired language can be selected via the selection button.

# A1a Dryer/Trockner A1a 1263.0 m³/h A1c Dryer/Trockner A1c 18.64 m/s A1b Dryer/Trockner A1b 369728 m³ Home Setup Alarm (19.47.55) (19.47.55) (19.47.55)

# All relevant parameters at a glance

In addition to the flow rate in  $m^3$  / h, the DS 500 / DS 400 also displays other parameters such as total consumption in  $m^3$  and speed in m/s.



#### Webserver

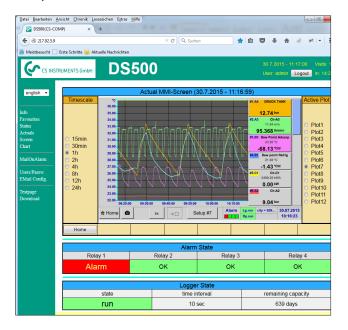
The new webserver with extended features for the chart recorders DS 500 and DS 400 is available with immediate effect. Users can get direct access to their measured values worldwide (current and historic ones) and display them on their smart phone, tablet or computer. For monitoring of threshold values users can receive an automated "alarm E-mail".

The new webserver can be ordered as an option with each stationary DS 500/400, but also for their mobile devices. For using the features of the webservers, the DS 500/400 must be set up with it's own IP address within the network.

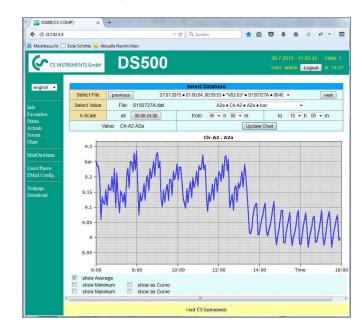
The webserver provides a website, which displays the measuring values. This website can be accessed from any web browser on each smart phone, tablet or computer via it's unique IP address. This is all possible without the installation of any new or additional software.



# View of the real time measured values (graphic table view)



# View of the historic measured values as a single chart (time period freely selectable)



# Automated "alarm e-mail" for threshold value exceedance:

#### Access authorization

Different groups with different users/passwords can be assigned to different access levels.

#### Starting the data logger

In case of a stopped data logger the group operator or administrator can start the data logger remotely, via the web server.

PS: The new webserver can be retro fitted to any DS 500/ DS 400 already in use.